MONOGRAM 18" INTEGRATED FREEZER

ZIF181NBRII









FULLY INTEGRATED COLUMN DESIGN

With concealed hinge offers a look of seamless perfection that installs flush with surrounding cabinetry

STATEMENT AND MINIMALIST COLLECTION REFRIGERATOR HANDLES (SOLD SEPARATELY)

Designed to enhance choice and customization, Statement and Minimalist Collection refrigerators do not come with handles. Handles must be chosen separately and ordered through a Monogram representative

PANEL-READY EXTERIOR WITH SIX-WAY ADJUSTABILITY

Accepts Statement or Minimalist Collection stainless steel panels ordered separately from Monogram or custom panel & handle from your cabinet maker

FINELY CRAFTED, ADJUSTABLE DOOR BINS WITH CLEAR FRONTS

Offer easy access to beverages and quick-grab items

ADJUSTABLE, EDGE-TO-EDGE GLASS SHELVES Provide convenient storage and a clean appearance

REMOTE CONNECTIVITY VIA WIFI

Allows you to wirelessly control freezer settings from your smartphone, using an available app

REMOVABLE ICE STORAGE AND MULTIPLE SLIDE-OUT BINS

Provide added convenience

WATER FILTRATION SYSTEM

Supplies you with clean, fresh-tasting ice cubes

UPFRONT, ELECTRONIC-TOUCH CONTROLS Make it easy to adjust climate settings to create ideal food

Make it easy to adjust climate settings to create ideal food storage conditions

RAMP-UP LED INTERIOR LIGHTING

Throughout the freezer compartment accentuates the sophisticated interior and allows easy viewing of contents

DEDICATED EVAPORATOR SEALED SYSTEM

Helps maintain a precise temperature throughout the freezer compartment

SABBATH MODE

Designed to disable functions in accordance with Sabbathobserving practices





SPECIFICATIONS

Overall Width	17 9/16" (44.6 cm)	
Overall Height	83 1/2" (212.1 cm)	
Overall Depth	24 3/4" (62.9 cm)	
Door Clearance at 90°	21 3/8" (54.3 cm)	
Cutout Width	17 13/16" (45.2 cm)	
Cutout Height 84" (213.4 cm)		
Cutout Depth	25" (63.5 cm)	
Plumbing Requirements	GE SmartConnect kit	
Net Weight (approx)	360 lbs (163.2 kg)	

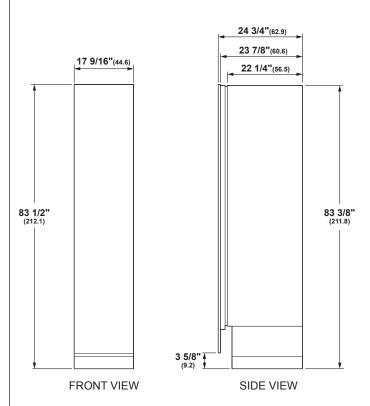
ATTENTION ELECTRICIAN:

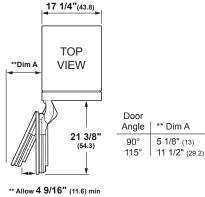
A 115 volt 60Hz., 15 or 20 amp power supply is required. An individual properly grounded branch circuit or circuit breaker is recommended. For multiple unit installation, each unit requires separate individually properly grounded circuit or breaker and separate properly grounded 3-prong electrical receptacle recessed.

A WARNING:

When installing appliance, you must use and follow the product installation instructions. These can be found with unit or on web at monogram.com.

OVERALL DIMENSIONS





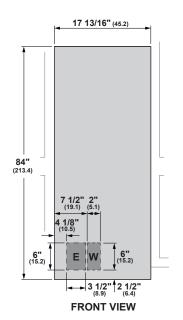
clearance to a adjacent wall from cutout

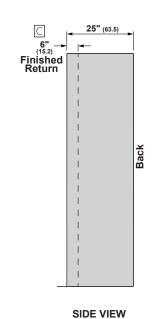
Dimensions in parentheses are in centimeters unless otherwise noted. Actual product dimensions may vary due to manufacturing tolerances.

^{**} Dimensions based on handle height of 2 9/16" (6.5)

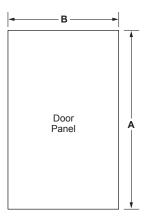


SINGLE INSTALLATION





FLUSH 3/4" PANEL DIMENSIONS SINGLE INSTALLATION



PANEL DIMENSIONS

Α	В	
79 7/8"	17 9/16"	

INTEGRATED INSTALLATION

HELPFUL TIPS

- A minimum 6" (15.2) finished return matching cabinet exterior recommended on interior on all sides and top at front of opening
- Trimmed freezers are designed to be customized with decorative panels. Field-installed 3/4" custom door panels are required.
- Maximum total panel weight:
 18" door panel 45 lbs.
 Note: For panels constructed with rails and stiles (5-panel), the rails and stiles must be a minimum of 2" wide.
- For Custom Panels: Use templates provided with units to pre-drill holes for mounting panel brackets (provided with unit).
 Adjustment screws and instructions also provided with units.
- Requires custom handle from cabinet maker.
- Stainless steel handle and panel options:
 ZK1SN189NLH: Left-hand 18" stainless steel door panel
 ZK1SN184NRH: Right-hand 18" stainless steel door panel
 ZKSP1H1CNSS: Minimalist handle for stainless steel panels only
 ZKSP1H1PNSS: Statement handle for stainless steel panels only

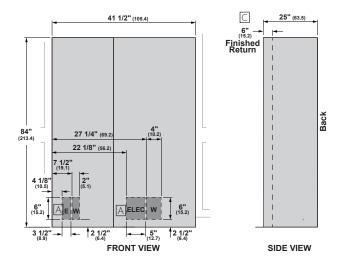


When installing appliance, you must use and follow the product installation instructions. These can be found with unit or on web at monogram.com.

This document is intended for cabinet and panel construction only.



DUAL INSTALLATION
18" INTEGRATED FREEZER, ZIF181NBRII AND
24" INTEGRATED REFRIGERATOR, ZIR241NBRII

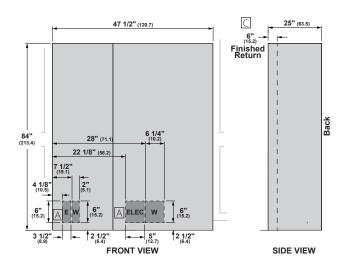


INTEGRATED INSTALLATION

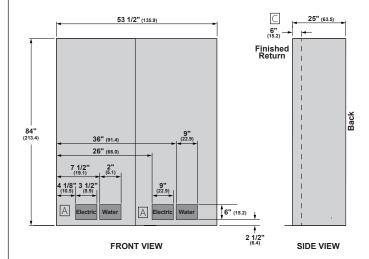
HELPFUL TIPS

- A separate 115V, 60Hz, 15- or 20-amp power supply is recommended for each product.
- B Cutout based on installation of two products with a left-and-right-hand door swing.
- A minimum 6" (15.2) finished return matching cabinet exterior recommended on interior on all sides and top at front of opening

DUAL INSTALLATION
18" INTEGRATED FREEZER, ZIF181NBRII AND
30" INTEGRATED REFRIGERATOR, ZIR301NBRII

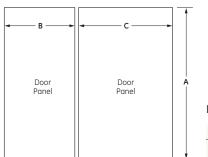


DUAL INSTALLATION 18" INTEGRATED FREEZER, ZIF181NBRII AND 36" INTEGRATED REFRIGERATOR, ZIR361NBRII





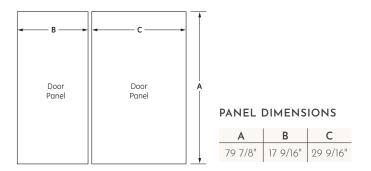
FLUSH 3/4" PANEL DIMENSIONS DUAL INSTALLATION WITH 18" FREEZER, ZIF181NBRII AND 24" REFRIGERATOR, ZIR241NBRII



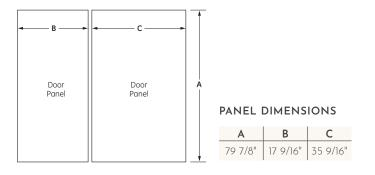
PANEL DIMENSIONS

Α	В	С
79 7/8"	17 9/16"	23 9/16"

FLUSH 3/4" PANEL DIMENSIONS DUAL INSTALLATION WITH 18" FREEZER, ZIF181NBRII AND 30" REFRIGERATOR, ZIR301NBRII



FLUSH 3/4" PANEL DIMENSIONS DUAL INSTALLATION WITH 18" INTEGRATED FREEZER, ZIF181NBRII AND 36" REFRIGERATOR, ZIR361NBRII



INTEGRATED INSTALLATION

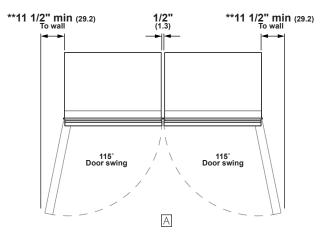
HELPFUL TIPS

- Trimmed freezers are designed to be customized with decorative panels. Field-installed 3/4" custom door panels are required.
- Maximum total panel weight:
 18" & 24" door panel 45 lbs
 30" door panel 48 lbs
 36" door panel 58 lbs
 Note: For panels constructed with rails and stiles (5-panel), the rails and stiles must be a minimum of 2" wide.
- For Custom Panels: Use templates provided with units to pre-drill holes for mounting panel brackets (provided with unit). Adjustment screws and instructions also provided with units.
- Requires custom handle from cabinet maker.
- Stainless steel handle and panel options:
 ZK1SN189NLH: Left-hand 18" stainless steel door panel
 ZK1SN184NRH: Right-hand 18" stainless steel door panel
 ZK1SN249NLH: Left-hand 24" stainless steel door panel
 ZK1SN244NRH: Right-hand 24" stainless steel door panel
 ZK1SN309NLH: Left-hand 30" stainless steel door panel
 ZK1SN304NRH: Right-hand 30" stainless steel door panel
 ZKK1SN369RLH: Left-hand 36" stainless steel door panel
 ZKK1SN364RRH: Right-hand 36" stainless steel door panel
 ZKSP1H1CNSS: Minimalist handle for stainless steel panels only
 ZKSP1H1PNSS: Statement handle for stainless steel panels only
- Dual installation full width toekick options:

ZKK42P: 42" stainless toekick ZKK48P: 48" stainless toekick ZKK54P: 54" stainless toekick



DUAL PRODUCT CLEARANCES



** Dimensions based on handle height of 2 9/16" (6.5)

INTEGRATED INSTALLATION

HELPFUL TIPS

A In a side-by-side installation of a left-and-right-hand door swing product, 1/2" clearance between the units is required. Also required is Side-by-Side Heater/Dual Installation Kit, ZKUN